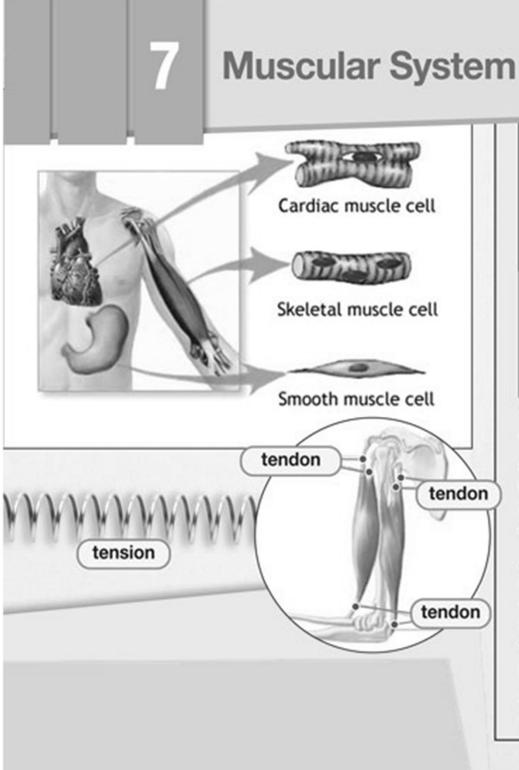
Physiotherapy

Unit 7 – Muscular System



Muscle Types and Actions

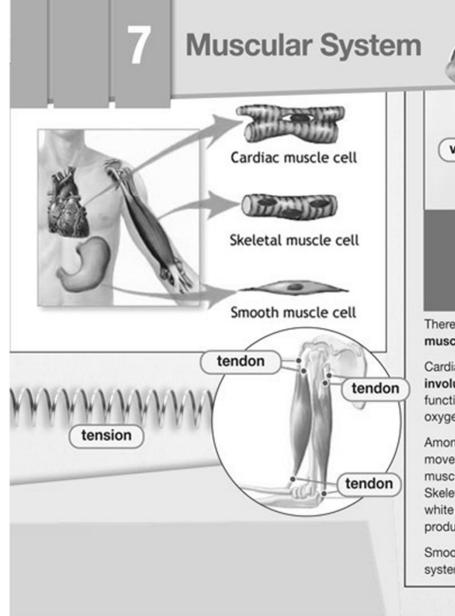
voluntary

There are three types of muscles. They include cardiac muscle, skeletal muscle, and smooth muscle.

Cardiac muscles are found in the walls of the heart. They are involuntary, with repeating sarcomeres. Cardiac muscles function like other body tissues. They use blood to deliver oxygen and nutrients.

Among skeletal muscles, **voluntary contractions** produce movement. Contractions create **tension**, which shortens muscles. **Tendons** and ligaments also assist in movement. Skeletal muscles have numerous fibers. These include red and white fibers. They also include **twitch** fibers. Fast twitch fibers produce higher action potential.

Smooth muscle is present in the vital organs. In the digestive system, these muscles help with digestion.



voluntary Muscle Types and Actions

There are three types of muscles. They include cardiac muscle, skeletal muscle, and smooth muscle.

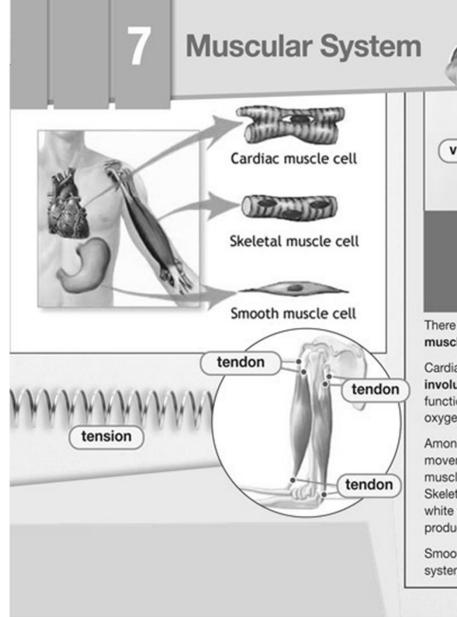
Cardiac muscles are found in the walls of the heart. They are **involuntary**, with repeating sarcomeres. Cardiac muscles function like other body **tissues**. They use blood to deliver oxygen and nutrients.

Among skeletal muscles, **voluntary contractions** produce movement. Contractions create **tension**, which shortens muscles. **Tendons** and ligaments also assist in movement. Skeletal muscles have numerous fibers. These include red and white fibers. They also include **twitch** fibers. Fast twitch fibers produce higher action potential.

Smooth muscle is present in the vital organs. In the digestive system, these muscles help with digestion.

What are the different types of muscles?

There are three main types of muscles. They include skeletal muscles, cardiac muscles, and smooth muscles.



voluntary Muscle Types and Actions

There are three types of muscles. They include cardiac muscle, skeletal muscle, and smooth muscle.

Cardiac muscles are found in the walls of the heart. They are **involuntary**, with repeating sarcomeres. Cardiac muscles function like other body **tissues**. They use blood to deliver oxygen and nutrients.

Among skeletal muscles, **voluntary contractions** produce movement. Contractions create **tension**, which shortens muscles. **Tendons** and ligaments also assist in movement. Skeletal muscles have numerous fibers. These include red and white fibers. They also include **twitch** fibers. Fast twitch fibers produce higher action potential.

Smooth muscle is present in the vital organs. In the digestive system, these muscles help with digestion.

What is the function of skeletal muscles?

Skeletal muscles are voluntary and assist in physical movements. These muscles contract when we move our limbs.

1 What is the main idea of the passage?

A types of musclesB muscle contractionsC muscles can help us digest

D a comparison of twitch fibers

1 What is the main idea of the passage?

A types of muscles

B muscle contractions

C muscles can help us digest

D a comparison of twitch fibers

2 Which of the following does NOT help with the movement of skeletal muscles?

- A tendons
- **B** ligaments
- C smooth muscle
- **D** twitch fibers

2 Which of the following does NOT help with the movement of skeletal muscles?

- A tendons
- **B** ligaments

C smooth muscle

D twitch fibers

3 What is true about fast twitch fibers?

A They help with digestion.
B They deliver oxygen and nutrients.
C They create tension in muscles.
D They produce higher action potential.

3 What is true about fast twitch fibers?

A They help with digestion.
B They deliver oxygen and nutrients.
C They create tension in muscles.
D They produce higher action potential.

A a string-like body part that joins a muscle to a bone

B a muscle in the internal organs that can stretch and maintain tension

C a muscle that is connected to the skeleton

D a quick, small movement

E the muscle tissue of the heart

F a group of similar connected cells in an animal or plant

twitch

A a string-like body part that joins a muscle to a bone

B a muscle in the internal organs that can stretch and maintain tension

C a muscle that is connected to the skeleton

D a quick, small movement

E the muscle tissue of the heart

F a group of similar connected cells in an animal or plant

${f A}$ a string-like body part that joins a muscle to a bone	tendon	\checkmark
${\bf B}$ a muscle in the internal organs that can stretch and maintain tension	smooth muscle	\checkmark
${\bf C}$ a muscle that is connected to the skeleton	skeletal muscle	\checkmark
D a quick, small movement	twitch	\checkmark
E the muscle tissue of the heart	cardiac muscle	\checkmark
${f F}$ a group of similar connected cells in an animal or plant	tissue	\checkmark

Listen to a conversation between a student and a professor. Mark the following statements as *True* or *False*.

Skeletal muscles produce involuntary movements.
 False

2 Breathing produces involuntary contractions in the lungs.

True

3 Cardiac muscles produce involuntary movements.

True



Listen again and complete the conversation.

Student: What are the differences between 1) _____?

Professor: First, how many different types of muscles are there?

Student: Three. Skeletal muscles, smooth muscles, and cardiac muscles.

Professor: Good. **2)** ______ differ from the others because they produce voluntary movements.

Student: And the others produce 3) _____ ?

Professor: Right.

Student: Aren't 4) _____ in vital organs?

Professor: Yes.

Student: So, when we breathe, isn't that **5**) _____? I don't quite understand how we distinguish between them.

Professor: The contraction of muscles in respiratory **6**) ______ is involuntary. Clearly, we need to breathe. We have little control over that.



Listen again and complete the conversation.

Student: What are the differences between 1) muscle types?

Professor: First, how many different types of muscles are there?

Student: Three. Skeletal muscles, smooth muscles, and cardiac muscles.

Professor: Good. **2) Skeletal muscles** differ from the others because they produce voluntary movements.

Student: And the others produce **3) involuntary contractions**?

Professor: Right.

Student: Aren't **4) smooth muscles** in vital organs?

Professor: Yes.

Student: So, when we breathe, isn't that **5) voluntary** ? I don't quite understand how we distinguish between them.

Professor: The contraction of muscles in respiratory **6) tissue** is involuntary. Clearly, we need to breathe. We have little control over that.



Complete the conversation below with the phrases given. Then, take roles and act it out.

USE LANGUAGE SUCH AS:

What are the differences between ...? How many different types of ... are there? I don't quite understand how ...

Student A: You are a student. Talk to Student B about:

- types of muscles
- voluntary and involuntary contractions
- the location(s) of certain muscles

Student B: You are a professor. Talk to Student A about how to distinguish between types of muscles.

[What are the differences between types of muscles?] [They include skeletal muscles, smooth muscles, and cardiac muscles.]

And the others produce involuntary movements, right?

I don't quite understand how we distinguish between those movements.

What are the differences between types of muscles? They include skeletal muscles, smooth muscles, and cardiac muscles.	
And the others produce involuntary movements, right?	
I don't quite understand how we distinguish between those movements.	
A:	
B: Well, please tell me: how many different types of muscles are there?	
A: Three.	
B: Very good. Skeletal muscles are different from the other types because they produce voluntary contractions.	
A:	
B: Yes, that's right.	
A: So, when we swallow, is that action voluntary or involuntary?	

B: Swallowing, though it occurs within the digestive system, is voluntary. We don't have to swallow. Movements that occur in our intestines when we digest are involuntary.

Muscle Types and Actions (Quick Facts)
1 There are three types of muscles. They include
muscles, cardiac muscles, and smooth muscles.
2 Skeletal muscles produce movements.
3 Cardiac muscles and smooth muscles produce
movements.
1 There are three types of muscles. They include skeletal muscles, cardiac muscles, and smooth muscles.
2 Skeletal muscles produce voluntary movements.
3 Cardiac muscles and smooth muscles produce involuntary
movements.

Video Exercise



A lot of people think that 1) is only about treating		
injuries with machines and a(n) 2) program. But this		
is not true. At Moveo, they are very hands-on and many physiotherapists		
take courses in 3) therapy, joint mobilization,		
acupuncture and dry needling. They have the 4) to		
see where the root of the problem comes from. They have the skills to 5)		
up with the appropriate rehab program. They are		
movement specialists who find 6) patterns for		
change, they help the patient 7) their pain, control		
their muscle function, and help them get through their everyday lives.		
Their goal is to make sure the joints, the 8) and the		
ligaments work together, and are strong, stable and functional.		

A lot of people think that 1) is only about treating		
injuries with machines and a(n) 2) program. But this		
is not true. At Moveo, they are very hands-on and many physiotherapists		
take courses in 3) therapy, joint mobilization,		
acupuncture and dry needling. They have the 4) to		
see where the root of the problem comes from. They have the skills to 5)		
up with the appropriate rehab program. They are		
movement specialists who find 6) patterns for		
change, they help the patient 7) their pain, control		
their muscle function, and help them get through their everyday lives.		
Their goal is to make sure the joints, the 8) and the		
ligaments work together, and are strong, stable and functional.		

A lot of people think that 1) physiotherapy \checkmark is only about treating
injuries with machines and a(n) 2) exercise \checkmark program. But this
is not true. At Moveo, they are very hands-on and many physiotherapists
take courses in 3) manual \checkmark therapy, joint mobilization,
acupuncture and dry needling. They have the 4) techniques \checkmark to
see where the root of the problem comes from. They have the skills to 5)
come \checkmark up with the appropriate rehab program. They are
movement specialists who find 6) functional \checkmark patterns for
change, they help the patient 7) manage \checkmark their pain, control
their muscle function, and help them get through their everyday lives.
Their goal is to make sure the joints, the 8) muscles \checkmark and the
ligaments work together, and are strong, stable and functional.